### A.D.M. COLLEGE FOR WOMEN

#### (AUTONOMOUS)

Nationally Accredited with "A" Grade by NAAC – 4<sup>th</sup> Cycle (Affiliated to Bharathidasan University, Thiruchirappalli) No.1, College Road, Velippalayam, Nagapattinam – 611 001, Tamil Nadu, India



## Controller of Examinations

# ANNUAL REPORT

2022 – 23

### TABLE OF CONTENTS

Introduction

Important events &dates

Students Compliances / Grievances

Outcome of special supplementary Examinations

Results

Graduation Outcome

New Initiatives

Introduction

Examination and Evaluation are done through the office of the Controller of Examinations. The Academic Calendar is prepared every year and the examination works are followed as per schedule. Proper measures have been taken to update the curriculum that meets the current trends and needs of the stakeholders. E-Governance and Transparency at any stage of Examination and Evaluation process. Quality, Integrity and Confidentiality are maintained throughout the examination process

### 1<u>mportant events & dates</u>

	Dates			
Particulars	Odd Semester	Even Semester		
a)Important Notifications and Last Dates for				
Examination Fees Payment without fine UG & PG (Regular)	05.09.2022	02.03.2023		
Examination Fees Payment with fine UG & PG (Regular)	12.09.2022	10.03.2023		
Examination Fees Payment without fine M.Phil. (Regular)	17.09.2022	10.03.2023		
Submission of Syllabus, SQL, question paper pattern & Model question paper for each course / Question Bank blueprint model for Question bank by Departments	29.07.2022			
Online registration for Semester Examination	10.10.2022	17.03.2023		
(Software)	То	То		
	28.10.2022	25.03.2023		
CIA Submission	22.11.2022	<b>Practical</b> 24.03.2023		
		Regular		
		18.04.2023		
Semester Examinations	30.11.2022	26.04.2023		
	То	То		
	14.12.2022	10.05.2023		
Practical Examination	02.11.2022	27.03.2023		
Fractical Examination	То	То		
	07.11.2022	05.03.2023		
	28.11.2022			
	То			
	03.12.2022			
Project		31.03.2023		
		To		
	10.10.2022	06.04.2023		
Central Valuation Dates	10.12.2022	02.05.2023		
	To 17.12.2022	То 13.05.2023		
Declaration of Results	<b>DC</b> 21 12 2022			
	<b>PG-</b> 21.12.2022 <b>UG-</b> 23.12.2022	19.05.2023		
Issue of Revaluation and Re-totaling application	29.12.2022	26.05.2023		
Supplementary Examination		05.06.2023		

### Students Compliances / Grievances

Particulars	Odd Semester	Even Semester
No. of grievances including Revaluation	12	07
Revaluation leading to change in marks	4	06

### Outcome of special supplementary Examinations

	No. Appeared	No. passed	Pass %
U.G.	08	07	87.50
P.G.	<b>P.G.</b> 02		50.00
M.Phil.			

#### Results

**Overall Results:** 

	ODD SEMESTER						
	No. Appeared	No. passed	Pass%				
U.G.	1472	1207	82.00				
P.G.	208	192	92.31				
M.Phil. (2021)	10	10	100.00%				

	EVEN SEMESTER					
	No. Appeared	No. passed	Pass%			
U.G.	1437	1191	82.88			
P.G.	199	191	95.98			
M.Phil.(2022)	03	03	100.00%			

•

### ODD Semester Results: Programme-wise

	20	22 Bat	ch	20	2021 Batch			2020 Batch		
MAJOR	students appeared	Pass	l Semester	students appeared	Pass	III Semester	students appeared	Pass	V Semeste	
B. A. History	34	24	70.59	41	32	78.05	26	23	88.46	
B. A. Economics	40	32	82.05	43	39	90.70	34	28	84.85	
B. Com	67	49	73.13	66	58	87.88	68	60	88.24	
B. Sc. Mathematics	35	29	82.86	43	38	88.37	42	41	97.62	
B. Sc. Chemistry	38	24	63.16	38	33	86.84	39	30	76.92	
B. Sc. Zoology	44	35	79.55	34	21	61.76	35	30	85.71	
B. Sc. Biochemistry	22	16	72.73	10	9	90.00	10	10	100.00	
B. Sc. Computer Science	27	22	84.62	36	36	100.00	29	29	100.00	
B. Com	54	48	88.89	59	38	64.40	58	46	79.31	
BBA	45	30	69.77	41	31	75.61	39	36	92.31	
B. Sc. Physics	13	11	84.62	7	7	100.00	10	6	60.00	
BCA	25	22	88.00	10	9	90.00	11	11	100.00	
B. A. Tamil	31	19	63.33	16	16	100.00	13	13	100.00	
B. A. English	17	12	70.59	26	26	100.00	14	10	71.43	
B. Sc. Geology	-	-	-	2	1	50.00	13	13	100.00	
B. Voc Marine	15	15	100.00	8	8	100.00	6	6	100.00	
B. Voc Software	21	10	52.63	2	2	100.00	15	13	86.67	
				PG						
M. A. Economics	10	8	100.00	9	8	77.78	-	-	-	
M. Com	16	15	100.00	23	23	95.65	-	-	-	
M. Sc. Mathematics	27	25	88.89	33	32	96.97	-	-	-	
M. Sc. Chemistry	9	9	100.00	21	20	90.48	-	-	-	
M. Sc. Computer Science	9	8	100.00	10	10	100.00	-	-	-	
M. Sc. Zoology	16	10	62.50	10	9	90.00	-	-	-	
M. Sc. Physics	9	9	100.00	6	6	100.00	-	-	-	

EVEN Semester	<b>Results:</b>	Programme-	wise

	20	22 Bat	tch	2021 Batch			2020 Batch		
MAJOR	students appeared	Pass	II Semester	students appeared	Pass	IV Semester	students appeared	Pass	VI Semester
B. A. History	33	28	84.85	39	21	55.26	26	26	100.00%
B. A. Economics	35	23	65.71	40	21	52.50	33	33	100.00%
B. Com	66	55	83.33	67	62	92.54	67	66	98.51%
B. Sc. Mathematics	34	30	88.24	43	38	88.37	42	41	97.62%
B. Sc. Chemistry	38	23	60.53	38	32	84.21	39	33	84.62%
B. Sc. Zoology	44	38	86.36	34	21	61.76	36	35	97.22%
B. Sc. Biochemistry	21	14	66.67	10	10	100	9	9	100.00%
B. Sc. Computer Science	25	11	44.00	36	30	83.33	29	29	100.00%
B. Com	53	35	66.04	59	43	74.14	58	56	96.55%
BBA	41	31	75.61	41	34	82.93	39	37	94.87%
B. Sc. Physics	13	12	92.31	7	7	100.00	10	10	100.00%
BCA	24	18	75.00	9	8	88.89	11	11	100.00%
B. A. Tamil	24	14	58.33	16	9	56.25	13	13	100.00%
B. A. English	17	15	88.24	26	24	92.31	14	14	100.00%
B. Sc. Geology	0	0	0	2	1	50.00	13	13	100.00%
B. Voc Marine	14	13	92.86	8	8	100.00	6	6	100.00%
B. Voc Software	19	16	84.21	2	0	0	14	14	100.00%
PG									
M. A. Economics	7	7	100.00%	7	7	100.00%	-	-	-
M. Com	15	12	80.00%	23	22	95.65%	-	-	-
M. Sc. Mathematics	27	24	88.89%	33	33	100.00%	-	-	-
M. Sc. Chemistry	9	8	88.89%	21	21	100.00%	-	-	-
M. Sc. Computer			100.00%			100.00%			
Science	7	7		10	10		-	-	-
M. Sc. Zoology	16	16	100.00%	10	10	100.00%	-	-	-
M. Sc. Physics	8	8	100.00%	6	6	100.00%	-	-	-

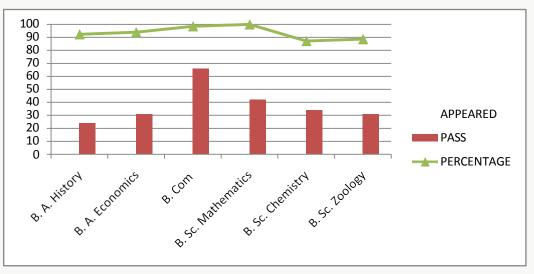
$\cap$	1.	$\sim$	
( rad	nation	C	)utcome
Uran	manon	v	meome

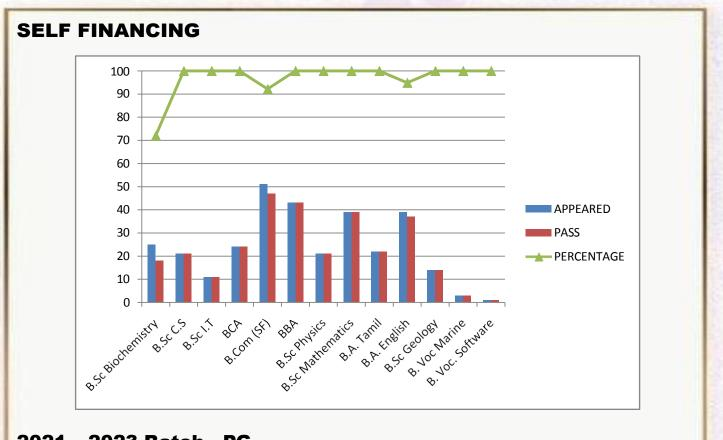
Year	DEGREE	Total Appeared	Total Passed	Pass Percentage
2020	UG	458	437	95.41
2021	PG	110	110	100.00
2022	M. phil	Not Completed		

Year	DEGREE	No of	No. of students passed in Excellent Very Good First Above				
		Outstanding					
				Good		Class	Average
2020	UG	39	126	215	56	0	1
2021	PG	23	48	36	1	2	0
2022	M. phil	Not Completed					

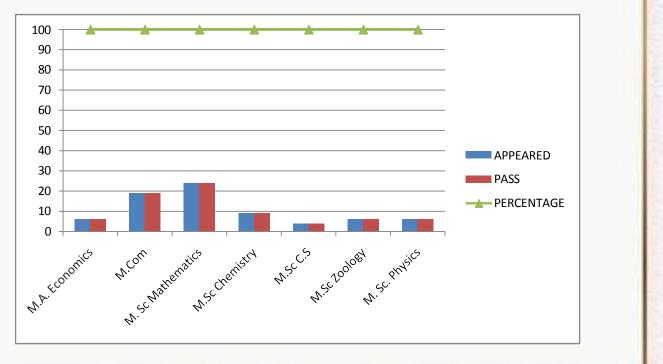
#### **CUMULATIVE PERCENTAGE CHART – APRIL 2023**











New Initiatives

~

• New course structures are given to the students as mentionedbelow.

UG	Courses:			
Part	Category of Courses	No. of Courses	Hrs	Total Credits
Part I	Language (Tamil/Hindi/French/Arabic/Sanskrit)	4	24	12
Part II	English	4	24	12
	Core Courses (CC)	15	76	56
Part III	Allied Course (AC)	4	15	15
· ar c m	Discipline Specific Elective Courses (DSEC)	4	17	14
	Project	1	4	4
	Skill Enhancement Courses (SEC)	6	11	11
	Foundation Course (SEC)	1	2	02
Part IV	Ability Enhancement Compulsory Courses (AECC)	2	4	04
raitiv	Environmental Studies	1	2	02
	Value Education	1	2	02
	Professional Competency Skill	1	2	02
	Summer Internship/Industrial Activity	-	-	02
	Gender Studies	1	1	01
Part V	Extension Activity (NCC/NSS/Sports/Any Other Activities)	-	-	01
	Total	44	180	140

#### Extra Credits (UG) - 2023 Batch

Courses	Credits	Semester	Marks	
ECC I – Professional English I	3	I	100	
ECC II – Professional English II	3	II	100	
ECC III – Computer Literacy	3	III	100	
Add on courses [SSIP]	2	III	-	
ECC IV – Communication Skills	3	IV	100	
Value added course I	2	V	100	
Value added Course II	2	VI	100	
Total	18			
Over all credits earned- 140(Mandatory)+18=158 credits				

#### **PG Courses:**

Part	Title of the Part	No. of Courses	Hrs	Total Credits
Part I	Core Course	12	72	48
	Elective Course	6	24	18
Part II	Skill Enhancement Course	3	6	6
	Ability Enhancement Course	4	8	8
	Professional Competency	1	2	2
	Core Industry Module	1	4	3
	Internship/Industrial Training	0	0	2
	Extension Activity	0	0	1
	Project	1	4	3
	Total	28	120	91

\_

#### Extra Credits (PG) - 2023 Batch

Courses	Credits	Semester	Marks
Self-Learning course	2	1	100
Value added course I	2	11	100
Value added Course II	2	111	100
	6		
Over all credits ear	ned- 91(Man	datory)+6=97 cre	edits

- According to TANSCHE model curriculum, Foundation Course, Skill Enhancement Courses, Ability Enhancement Courses, Professional Competency Skill Enhancement Course, Industry core module, summer internship, UG projects are introduced.
- Extra Credits earned by the students in Extra Credit, Add on courses, Mini Project, internship and value added courses are added in the cumulative mark statement.
- Online Certificate verification offers WES requirement of certificates.

TROLLER OF EXAMINATIONS